

APPLICATION NOTE

Advanced Surface Analysis for Problem-Solving in Flat Panel Display Manufacturing

DISCUSSION

The manufacture of modern flat panel displays involves the use of advanced high technology processes and materials. Production of TFT-LCDs (Thin film transistor liquid crystal displays) involves the merging of traditional Si semiconductor processing technology with glass processing and fine chemicals.


This application note focuses on the use of TOF-SIMS (Timeof-Flight Secondary Ion Mass Spectrometry) for the analysis of residue formed during a TFT manufacturing step. TOF-SIMS provides highly specific chemical information (both atomic and molecular) from the top 10-30Å of a surface.

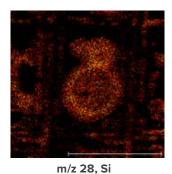
In this case, circular defects filling almost whole cells were found to be present during inspection of the display. A typical area of the TFT structure is shown on page 2. Each cell is about 100 μ m wide. The defects were only visible when liquid crystals were present within the structure and the defect positions were noted at that point. The defects were suspected to be organic in nature.

TOF-SIMS data can be displayed as either ion images or as mass spectra. The images below show the lateral distribution of selected species on a TFT surface. Mass spectra show the specific molecular and atomic species present in a particular region within the image, in this case, from the defect.

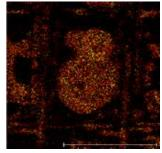
Shown here are the total ion image (all positive ions from the sample), and also positive ion images for Si, C_3H_9Si and C_2H_3 . The defect is the dark circular area in the middle of the total ion image. The Si and C_3H_9Si map with the defect whereas other organic ions (e.g. C_2H_3) do not. C_3H_9Si and other ions marked in the mass spectrum are due to PDMS (polydimethylsiloxane). PDMS is widely used in industrial materials, as a polish, mold release agent, lubricant, pump oil and also as a component in some adhesives. Page 2 shows a positive ion mass spectrum obtained from the defect. In this failure analysis example, the PDMS was traced to a specific source within the manufacturing process. This example illustrates the important and useful information that can be obtained using the correct analytical instrumentation to address a manufacturing problem in the FPD industry.

Positive Ion Images





Total ion image








m/z 73, C_3H_9Si

m/z 27, C₂H₃

Optical image of analytical area of interest



Advanced Surface Analysis for Problem-Solving in Flat Panel Display Manufacturing

Positive Ion TOF-SIMS Spectrum of a Defect on a Flat Panel Display

